

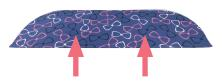
TABLE THROWS

INSTRUCTIONS

HOW TO FOLD A TABLE THROW



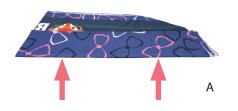
Step 1 Lay out Table Throw with blank side facing up.



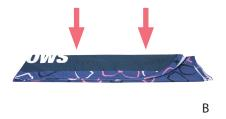
Step 2 Lengthwise, fold the graphic in half.



Step 3 From the left side, fold the graphic in half.



Step 4





Step 5 Then fold graphic in half.



With the bottom edge, make a fold toward the middle. Repeat with the top edge.



В

Step 6 With the left side, make a fold toward the middle. Repeat with the other side. Folding complete.